I-84 Danbury Project Needs and Deficiencies Study Safety Appendix







November 2018







Appendix: Crash Data Tables

I-84 Eastbound: Segments, Ramps, and Termini

Table: Crash Types on I-84 EB Segments

		CRASH TYPE	- I-84 EB				
	2-3	3 - 4	4 - 5	5 - 6	6 - 7	7 - 8	Percent
Overturn/Rollover	2	0	2	0	0	0	0.61%
Other Non-Collision	0	0	0	1	0	1	0.30%
Jacknife	1	0	0	0	0	0	0.15%
Pedestrian	0	0	0	0	0	1	0.15%
Bicycle	0	0	0	0	0	0	0.00%
Other Non-Fixed Object	11	4	10	3	6	4	5.78%
Animal	1	1	1	0	0	0	0.46%
Fixed Object	19	22	20	3	15	17	14.59%
Rear-End	62	26	122	67	75	25	57.29%
Head-On	0	0	0	0	0	0	0.00%
Angle	2	0	1	1	1	0	0.76%
Sideswipe, Same Direction	22	17	26	16	31	14	19.15%
Sideswipe, Opposite Direction	0	0	0	0	0	0	0.00%
Backing	0	0	0	1	0	0	0.15%
Not Applicable	0	0	0	0	0	0	0.00%
Other	1	0	0	0	1	0	0.30%
*#N/A	1	1	0	0	0	0	0.30%

Percent
0.61%
0.30% 0.15%
0.15%
0.00%
5.78% 0.46%
14.59%
57.29%
0.00%
0.76% 19.15%
0.00%
0.15%
0.00%
0.30%

Table: Main Contributing Factor on I-84 EB Segments

	MAIN CONTRIBL	ITING FACTOR	- I-84 EB			
	Segment 2 -3	Segment 3 - 4	Segment 4 - 5	Segment 5 - 6	Segment 6 - 7	Segment 7 - 8
*No Contributing Action	33	23	47	21	38	19
Ran Off Roadway	3	1	1	4	1	0
Failed to Grant Right-of-Way	2	1	1	2	0	0
Ran Red Light	0	0	0	0	0	0
Ran Stop Sign	0	0	0	0	0	0
Disregarded Other Traffic Sign	0	0	0	0	0	0
Disregarded Other Road Markings	0	0	0	0	0	0
Improper Turn	0	0	0	0	2	1
Improper Backing	1	1	1	1	0	0
Improper Passing	0	0	1	1	1	0
Wrong Side or Wrong Way	0	0	0	0	0	0
Following Too Closely	24	11	57	30	31	10
Failed to Keep in Proper Lane	10	8	9	10	11	10
Operated Vehicle in Reckless Aggressive Manner	0	0	0	0	0	0
Operated Motor Vehicle in Inattentive Manner	3	1	2	1	0	0
Swerved to Avoid Object	1	1	0	0	0	0
Over-Correcting	0	1	3	0	0	0
Overtaking Cyclist	0	0	0	0	0	0
N/A	38	20	52	20	40	21
**Other	7	3	8	2	5	1

Table: Severity of Crash on I-84 EB Segments

	SEVERITY - I-84 EB													
	Segment 2 -3	Segment 4 - 5	Segment 5 - 6	Segment 6 - 7	Segment 7 - 8									
Fatal	0	0	0	0	0	1								
Injury	18	10	36	12	21	12								
Property Damage Only (PDO)	104	61	146	80	108	49								

Table: Lighting on I-84 EB Segments

		LIGHTING -	I-84 EB			
	Segment 2 -3	Segment 3 - 4	Segment 4 - 5	Segment 5 - 6	Segment 6 - 7	Segment 7 - 8
Daylight	69	48	117	57	83	44
Dawn	1	0	0	0	0	0
Dusk	4	1	3	0	1	1
Dark-Lighted	47	20	57	32	44	15
Dark-Not Lighted	1	1	5	3	0	1
Dark Unknown Lighting	0	1	0	0	1	1
Other	0	0	0	0	0	0

Table: Pavement Conditions on I-84 EB Segments

		PAVEMEN	T - I-84 EB			
	Segment 2 -3	Segment 3 - 4	Segment 4 - 5	Segment 5 - 6	Segment 6 - 7	Segment 7 - 8
Dry	91	43	158	76	104	51
Wet	18	26	20	14	22	9
Snow	6	2	1	1	3	2
Slush	1	0	2	0	0	0
Ice/Frost	5	0	1	1	0	0
Moving Water	0	0	0	0	0	0
Sand	0	0	0	0	0	0
Mud, Dirt, Gravel	0	0	0	0	0	0
Oil	0	0	0	0	0	0
Standing Water	0	0	0	0	0	0
*Other	1	0	0	0	0	0

Table: Trucks on I-84 EB Segments

TRUCKS - I-84 EB												
	Segment 2 -3	Segment 3 - 4	Segment 4 - 5	Segment 5 - 6	Segment 6 - 7	Segment 7 - 8						
Other Light Trucks	4	0	5	5	7	2						
Medium/Heavy Trucks	11	2	6	3	6	4						

Table: Crash Types on I-84 EB Ramps

, ,				CRASI	H TYPE - I-84 E	В						
	Exit 3 Off-ramp	Exit 3 On-ramp	Exit 4 Off-ramp	Exit 4 On-ramp	Exit 5 Off-ramp	Exit 5 On-ramp	Exit 6 On-ramp	Exit 7 Off-ramp	Exit 7 On-ramp	Exit 8 Off-ramp	Exit 8 On-ramp	Percent
Overturn/Rollover	0	0	0	0	0	0	0	0	0	0	0	0.00%
Other Non-Collision	0	0	0	0	0	0	0	0	0	0	0	0.00%
Jacknife	0	0	0	0	0	0	0	0	0	0	0	0.00%
Pedestrian	0	0	0	0	0	0	0	0	0	0	0	0.00%
Bicycle	0	0	0	0	0	0	0	0	0	0	0	0.00%
Other Non-Fixed Object	0	0	0	0	0	0	0	0	0	1	1	1.45%
Animal	0	0	0	0	0	0	0	0	0	0	0	0.00%
Fixed Object	3	5	2	1	5	0	0	4	5	0	0	18.12%
Rear-End	5	1	3	3	10	5	12	5	7	16	4	51.45%
Head-On	0	0	0	0	0	0	1	0	0	0	0	0.72%
Angle	0	0	0	0	1	0	1	0	0	0	0	1.45%
Sideswipe, Same Direction	3	0	4	1	12	3	5	1	0	7	1	26.81%
Sideswipe, Opposite Direction	0	0	0	0	0	0	0	0	0	0	0	0.00%
Backing	0	0	0	0	0	0	0	0	0	0	0	0.00%
Not Applicable	0	0	0	0	0	0	0	0	0	0	0	0.00%
*Other	0	0	0	0	0	0	0	0	0	0	0	0.00%
**#N/A	0	0	0	0	0	0	0	0	0	0	0	0.00%

Table: Main Contributing Factor on I-84 EB Ramps

		IV	IAIN CONTR	IBUTING FA	CTOR - I-84	ЕВ					
	Ex	it 3	Ex	it 4	Exi	t 5	Exit 6	Exi	it 7	Exit 8	
	Off-ramp	On-ramp	Off-ramp	On-ramp	Off-ramp	On-ramp	On-ramp	Off-ramp	On-ramp	Off-ramp	On-ramp
*No Contributing Action	2	2	2	2	10	3	6	5	4	6	1
Ran Off Roadway	0	0	0	0	0	0	0	0	0	1	0
Failed to Grant Right-of-Way	0	0	0	0	2	1	2	0	0	0	0
Ran Red Light	0	0	0	0	0	0	0	0	0	0	0
Ran Stop Sign	0	0	0	0	0	0	0	0	0	0	0
Disregarded Other Traffic Sign	0	0	0	0	0	0	0	0	0	0	0
Disregarded Other Road Markings	0	0	0	0	0	0	0	0	0	0	0
Improper Turn	0	0	0	0	1	0	0	0	0	0	0
Improper Backing	0	0	0	0	0	0	0	0	0	0	0
Improper Passing	0	0	0	0	1	0	0	0	0	0	0
Wrong Side or Wrong Way	0	0	0	0	0	0	0	0	0	0	0
Following Too Closely	3	0	0	1	3	3	7	1	4	11	2
Failed to Keep in Proper Lane	1	2	0	1	0	0	0	0	1	1	0
Operated Vehicle in Reckless Aggressive Manner	0	0	0	0	0	0	0	0	0	0	0
Operated Motor Vehicle in Inattentive Manner	0	2	0	0	0	0	0	1	0	0	0
Swerved to Avoid Object	0	0	0	0	1	0	0	0	0	0	0
Over-Correcting	0	0	0	0	0	0	0	0	0	0	0
Overtaking Cyclist	0	0	0	0	0	0	0	0	0	0	0
N/A	4	0	6	1	8	1	4	3	3	4	3
**Other	1	0	1	0	2	0	0	0	0	1	0

Table: Severity of Crash on I-84 EB Ramps

	SEVERITY - I-84 EB														
	Exit 3		Exit 4		Exit 5		Exit 6 Exit 7		t 7	Exit 8					
	Off-ramp	On-ramp	Off-ramp	On-ramp	Off-ramp	On-ramp	On-ramp	Off-ramp	On-ramp	Off-ramp	On-ramp				
Fatal	0	0	0	0	1	0	0	0	0	0	0				
Injury	2	2	2	1	10	2	5	5	2	6	1				
Property Damage Only (PDO)	9	4	7	4	17	6	14	5	10	18	5				

Table: Lighting on I-84 EB Ramps

LIGHTING - I-84 EB											
	Exit 3		Exi	Exit 4 Exit 5		Exit 6	Exi	t 7	Exi	t 8	
	Off-ramp	On-ramp	Off-ramp	On-ramp	Off-ramp	On-ramp	On-ramp	Off-ramp	On-ramp	Off-ramp	On-ramp
Daylight	9	4	7	3	22	6	13	5	7	19	5
Dawn	1	0	0	0	0	0	0	0	0	0	0
Dusk	0	0	0	0	0	0	0	0	0	1	0
Dark-Lighted	0	2	1	2	6	2	6	5	5	4	0
Dark-Not Lighted	1	0	1	0	0	0	0	0	0	0	1
Dark Unknown Lighting	0	0	0	0	0	0	0	0	0	0	0
*Other	0	0	0	0	0	0	0	0	0	0	0

Table: Pavement Conditions on I-84 EB Ramps

PAVEMENT - I-84 EB											
	Exit 3		Exi	it 4	Exi	it 5	Exit 6	Exi	it 7	Exi	t 8
	Off-ramp	On-ramp	Off-ramp	On-ramp	Off-ramp	On-ramp	On-ramp	Off-ramp	On-ramp	Off-ramp	On-ramp
Dry	7	3	7	5	24	8	13	9	10	20	5
Wet	3	2	2	0	3	0	6	0	2	4	1
Snow	0	1	0	0	1	0	0	1	0	0	0
Slush	0	0	0	0	0	0	0	0	0	0	0
Ice/Frost	0	0	0	0	0	0	0	0	0	0	0
Moving Water	0	0	0	0	0	0	0	0	0	0	0
Sand	0	0	0	0	0	0	0	0	0	0	0
Mud, Dirt, Gravel	0	0	0	0	0	0	0	0	0	0	0
Oil	0	0	0	0	0	0	0	0	0	0	0
Standing Water	0	0	0	0	0	0	0	0	0	0	0
*Other	1	0	0	0	0	0	0	0	0	0	0

Table: Trucks on I-84 EB Ramps

TRUCKS - I-84 EB											
Exit 3		xit 3	Exi	it 4	Exi	t 5	Exit 6	Exi	it 7	Exi	t 8
	Off-ramp	On-ramp	Off-ramp	On-ramp	Off-ramp	On-ramp	On-ramp	Off-ramp	On-ramp	Off-ramp	On-ramp
Other Light Trucks	0	0	0	0	0	0	0	0	1	2	0
Medium/Heavy Trucks	0	0	0	0	3	1	0	1	1	0	0

Table: Crash Types at Termini

CRASH TYPE - Termini								
		I-84 Eastbound						
	Exit 4 On/Off-ramp at Rte. 6 & Lake Ave	Exit 5 On- ramp at Main St & Tooley Ln	Exit 6 On- ramp at North St.	Exit 8 Off- ramp at Newtown Rd/Rte. 6				
Overturn/Rollover	0	0	0	0				
Other Non-Collision	0	0	0	0				
Jacknife	0	0	0	0				
Pedestrian	0	1	0	0				
Bicycle	0	0	0	0				
Other Non-Fixed Object	0	1	0	0				
Animal	0	0	0	0				
Fixed Object	0	0	0	1				
Rear-End	33	8	7	4				
Head-On	0	0	0	0				
Angle	13	9	5	0				
Sideswipe, Same Direction	4	3	7	0				
Sideswipe, Opposite Direction	2	1	0	0				
Backing	0	0	0	0				
Not Applicable	0	0	0	0				
*Other	1	1	0	0				
**#N/A	2	3	1	0				

Table: Main Contributing Factor at Termini

Table: Main Contributing Factor at Termini									
MAIN FACTOR - Termini									
		I-84 Eas	tbound						
	Exit 4 On/Off- ramp at Rte. 6 & Lake Ave	Exit 5 On-ramp at Main St & Tooley Ln	Exit 6 On-ramp at North St.	Exit 8 Off-ramp at Newtown Rd/Rte. 6					
*No Contributing Action	29	9	9	2					
Ran Off Roadway	0	0	2	0					
Failed to Grant Right-of-Way	0	0	0	0					
Ran Red Light	0	0	0	0					
Ran Stop Sign	0	0	0	0					
Disregarded Other Traffic Sign	0	0	0	0					
Disregarded Other Road Markings	0	0	0	0					
Improper Turn	0	0	0	1					
Improper Backing	0	0	0	0					
Improper Passing	0	0	0	0					
Wrong Side or Wrong Way	0	0	0	0					
Following Too Closely	5	2	4	2					
Failed to Keep in Proper Lane	2	0	0	0					
Operated Vehicle in Reckless Aggressive Manner	0	0	0	0					
Operated Motor Vehicle in Inattentive Manner	1	0	0	0					
Swerved to Avoid Object	0	0	0	0					
Over-Correcting	0	0	0	0					
Overtaking Cyclist	0	0	0	0					
N/A	17	14	5	0					
**Other	1	2	0	0					

Table: Severity of Crash at Termini

SEVERITY - Termini								
	I-84 Eastbound							
	Exit 4 On/Off- ramp at Rte. 6 & Tooley Ln Exit 5 On- ramp at Main St & Tooley Ln Exit 6 On- ramp at North St. Exit 8 Off- ramp at Newtown Rd/Rte. 6							
Fatal	0	0	0	0				
Injury	10	5	4	2				
Property Damage Only (PDO)	45	22	16	3				

Table: Lighting Conditions at Termini

LIGHT - Termini								
	I-84 Eastbound							
	Exit 4 On/Off-ramp at at Rte. 6 & Main St & Tooley Ln Exit 5 On-ramp at Ramp at North St. Exit 8 Off-ramp at Newtown Rd/Rte. 6							
Daylight	38	23	7	5				
Dawn	0	0	0	0				
Dusk	1	1	1	0				
Dark-Lighted	13	2	10	0				
Dark-Not Lighted	2	1	1	0				
Dark Unknown Lighting	1	0	1	0				
*Other	0	0	0	0				

Table: Pavement Conditions at Termini

PAVEMENT - Termini								
		I-84 Eastbound						
	Exit 4 On/Off- ramp at Rte. 6 & Lake Ave	Exit 5 On- ramp at Main St & Tooley Ln	Exit 6 On- ramp at North St.	Exit 8 Off- ramp at Newtown Rd/Rte. 6				
Dry	50	20	16	5				
Wet	4	6	3	0				
Snow	1	1	0	0				
Slush	0	0	1	0				
Ice/Frost	0	0	0	0				
Moving Water	0	0	0	0				
Sand	0	0	0	0				
Mud, Dirt, Gravel	0	0	0	0				
Oil	0	0	0	0				
Standing Water	0	0	0	0				
*Other	0	0	0	0				

Table: Trucks at Termini

TRUCKS - Termini								
	I-84 Eastbound							
	Exit 4 On/Off- ramp at Rte. 6 & Lake Ave	Exit 5 On- ramp at Main St & Tooley Ln	Exit 6 On- ramp at North St.	Exit 8 Off- ramp at Newtown Rd/Rte. 6				
Other Light Trucks	1	0	0	1				
Medium/Heavy Trucks	5	0	1	0				

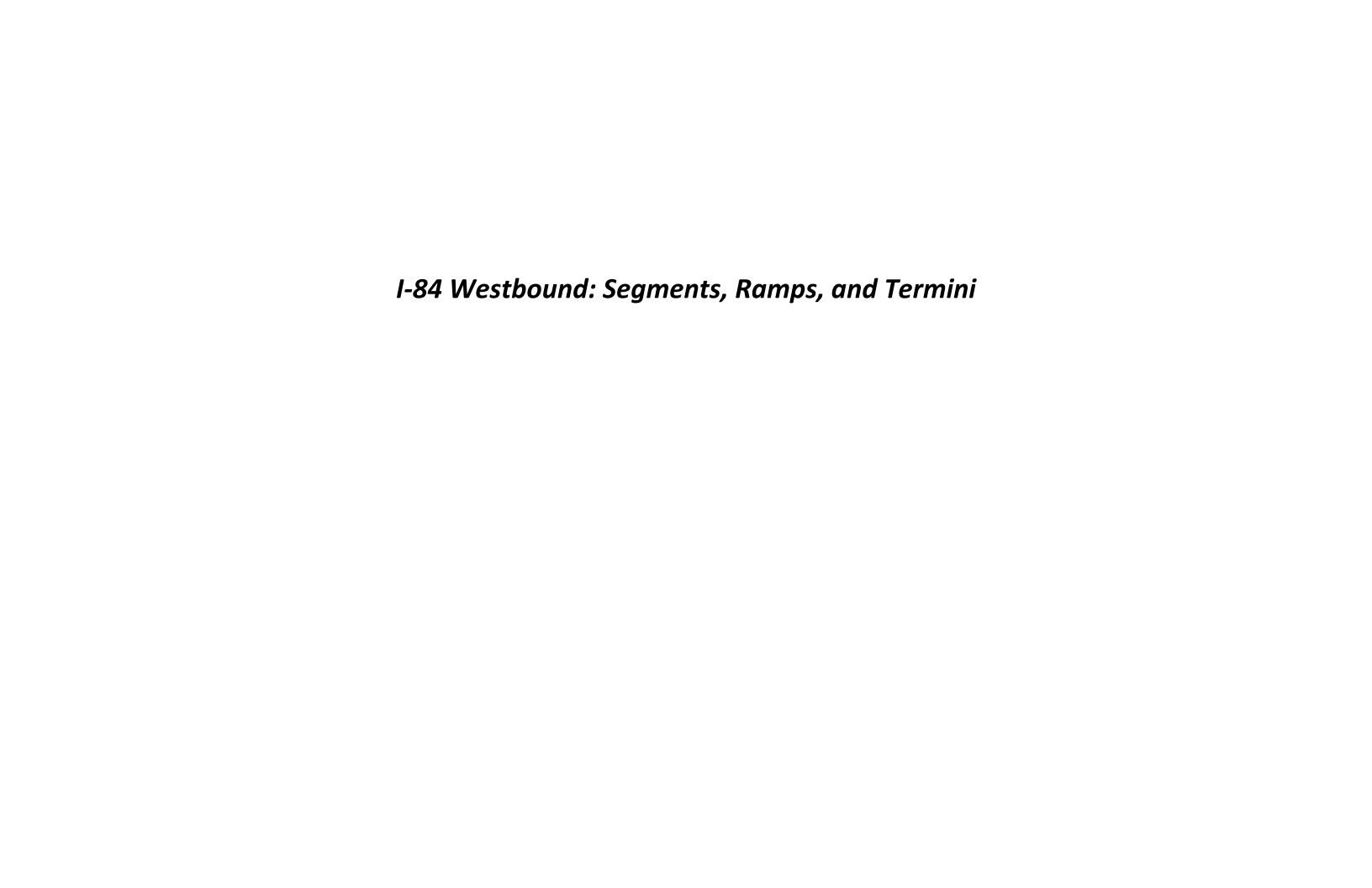


Table: Crash Types on I-84 WB Segments

		CRASH TYPE	- I-84 WB				
	2 - 3	3 - 4	4 - 5	5 - 6	6 - 7	7 - 8	Percent
Overturn/Rollover	0	0	0	0	0	0	0.00%
Other Non-Collision	1	0	2	1	0	0	1.22%
Jackknife	0	0	0	0	1	0	0.30%
Pedestrian	0	0	0	0	1	0	0.30%
Bicycle	0	0	0	0	0	0	0.00%
Other Non-Fixed Object	6	3	9	5	8	1	9.76%
Animal	1	0	0	0	0	0	0.30%
Fixed Object	23	6	8	5	9	11	18.90%
Rear-End	7	7	20	11	47	16	32.93%
Head-On	0	0	0	0	1	0	0.30%
Angle	2	0	0	0	0	1	0.91%
Sideswipe, Same Direction	21	15	29	8	29	8	33.54%
Sideswipe, Opposite Direction	0	0	0	0	0	0	0.00%
Backing	0	0	0	0	0	0	0.00%
Not Applicable	0	0	0	0	0	0	0.00%
Other	1	1	1	1	0	0	1.22%
*#N/A	0	0	0	0	1	0	0.30%

J	
	Percent
1	0.00%
ļ	1.22% 0.30%
ł	0.30%
1	0.00%
1	9.76%
1	0.30%
	32.93%
	0.30%
1	0.91%
1	0.00%
1	0.00%
1	0.00%
1	1.22% 0.30%
1	0.30%

Table: Main Contributing Factor on I-84 WB Segments

	MAIN CO	NTRIBUTING FACT	TOR - I-84 WB			
	Segment 2 -3	Segment 3 - 4	Segment 4 - 5	Segment 5 - 6	Segment 6 - 7	Segment 7 - 8
No Contributing Action	26	9	23	11	25	12
Ran Off Roadway	1	1	2	0	0	0
Failed to Grant Right-of-Way	0	0	0	1	3	0
Ran Red Light	0	0	0	0	0	0
Ran Stop Sign	0	0	0	0	0	0
Disregarded Other Traffic Sign	0	0	0	0	0	0
Disregarded Other Road Markings	0	0	0	0	0	0
Improper Turn	1	0	0	2	2	0
Improper Backing	0	0	0	0	0	0
Improper Passing	0	1	1	0	1	1
Wrong Side or Wrong Way	0	0	0	0	0	0
Following Too Closely	5	5	5	6	20	9
Failed to Keep in Proper Lane	8	6	10	4	5	3
Operated Vehicle in Reckless Aggressive Manner	0	0	0	0	0	0
Operated Motor Vehicle in Inattentive Manner	3	2	3	0	4	0
Swerved to Avoid Object	0	0	0	0	0	0
Over-Correcting	2	0	1	1	1	1
Overtaking Cyclist	0	0	0	0	0	0
N/A	14	7	18	5	32	9
Other	2	1	6	1	4	2

Table: Severity of Crash on I-84 WB Segments

SEVERITY - I-84 WB												
	Segment 2 -3	Segment 2 -3 Segment 3 - 4 Segment 4 - 5 Segment 5 - 6		Segment 6 - 7	Segment 7 - 8							
Fatal	0	0	0	0	1	0						
Injury	7	5	15	3	24	8						
Property Damage Only (PDO)	55	27	54	28	72	29						

Table: Lighting on I-84 WB Segments

		LIGHTING -	I-84 WB			
	Segment 2 -3	Segment 3 - 4	Segment 4 - 5	Segment 5 - 6	Segment 6 - 7	Segment 7 - 8
Daylight	39	23	57	22	71	22
Dawn	2	0	0	0	0	0
Dusk	0	1	0	0	2	0
Dark-Lighted	19	8	11	8	21	12
Dark-Not Lighted	1	0	1	1	2	2
Dark Unknown Lighting	0	0	0	0	0	1
Other	1	0	0	0	1	0

Table: Pavement Conditions on I-84 WB Segments

		PAVEMENT	Γ - I-84 WB			
	Segment 2 -3	Segment 3 - 4	Segment 4 - 5	Segment 5 - 6	Segment 6 - 7	Segment 7 - 8
Dry	39	20	57	25	82	27
Wet	16	10	10	6	11	8
Snow	7	1	1	0	2	1
Slush	0	0	0	0	0	0
Ice/Frost	0	1	0	0	1	1
Moving Water	0	0	1	0	0	0
Sand	0	0	0	0	0	0
Mud, Dirt, Gravel	0	0	0	0	0	0
Oil	0	0	0	0	0	0
Standing Water	0	0	0	0	0	0
Other	0	0	0	0	1	0

Table: Trucks on I-84 WB Segments

TRUCKS - I-84 WB											
Segment 2 -3 Segment 3 - 4 Segment 4 - 5 Segment 5 - 6 Segment 6 - 7 Segment 7											
Other Light Trucks	0	3	4	1	3	1					
Medium/Heavy Trucks	6	2	6	0	9	2					

Table: Crash Types on I-84 WB Ramps

,,	CRASH TYPE - I-84 WB												
	Exit 3 Off-ramp	Exit 3 On-ramp	Exit 4 Off-ramp	Exit 4 On-ramp	Exit 5 Off-ramp	Exit 5 On-ramp	Exit 6 Off-ramp	Exit 7 Off-ramp	Exit 7 On-ramp	Exit 8 Off-ramp	Exit 8 On-ramp	Percent	
Overturn/Rollover	0	0	0	1	0	0	0	0	0	0	0	0.57%	
Other Non-Collision	0	0	0	0	1	0	2	0	0	0	0	1.71%	
Jacknife	0	0	0	0	0	0	0	0	0	0	0	0.00%	
Pedestrian	0	0	0	0	0	0	0	0	0	0	0	0.00%	
Bicycle	0	0	0	0	0	0	0	0	0	0	0	0.00%	
Other Non-Fixed Object	1	1	1	0	2	0	2	0	0	2	0	5.14%	
Animal	0	0	0	0	0	0	1	0	1	0	0	1.14%	
Fixed Object	9	3	7	0	1	0	0	7	2	3	2	19.43%	
Rear-End	10	2	12	0	14	0	12	3	16	4	3	43.43%	
Head-On	0	0	0	0	0	0	0	0	0	0	0	0.00%	
Angle	0	0	0	0	1	1	0	0	0	0	0	1.14%	
Sideswipe, Same Direction	17	2	6	1	2	1	1	6	3	0	1	22.86%	
Sideswipe, Opposite Direction	0	1	0	0	1	0	0	0	0	0	0	1.14%	
Backing	0	0	0	0	0	0	0	0	0	0	0	0.00%	
Not Applicable	0	0	0	0	0	0	0	0	0	0	0	0.00%	
*Other	0	0	1	2	0	0	2	1	0	0	0	3.43%	
**#N/A	0	0	0	0	0	0	0	0	0	0	0	0.00%	

Table: Main Contributing Factor on I-84 WB Ramps

·			MAIN CONTR	IBUTING FAC	TOR - I-84 WE	3					
	Ex	it 3	Ex	it 4	Exi	t 5	Exit 6	Exit 7		Exi	t 8
	Off-ramp	On-ramp	Off-ramp	On-ramp	Off-ramp	On-ramp	Off-ramp	Off-ramp	On-ramp	Off-ramp	On-ramp
*No Contributing Action	16	1	12	3	8	2	7	7	10	3	3
Ran Off Roadway	0	0	0	0	1	0	0	1	0	0	0
Failed to Grant Right-of-Way	0	0	1	0	0	0	0	0	0	0	0
Ran Red Light	0	0	0	0	0	0	0	0	0	0	0
Ran Stop Sign	0	0	0	0	0	0	0	0	0	0	0
Disregarded Other Traffic Sign	0	0	0	0	0	0	0	0	0	0	0
Disregarded Other Road Markings	0	0	0	0	0	0	0	0	0	0	0
Improper Turn	0	1	1	0	1	0	0	0	0	0	0
Improper Backing	0	0	0	0	0	0	0	0	0	0	0
Improper Passing	0	0	0	0	0	0	0	1	0	0	0
Wrong Side or Wrong Way	0	0	0	0	0	0	0	0	0	0	0
Following Too Closely	6	1	5	0	8	0	5	2	6	1	2
Failed to Keep in Proper Lane	7	0	3	0	0	0	0	1	2	1	0
Operated Vehicle in Reckless Aggressive Manner	0	0	0	0	0	0	0	1	0	0	0
Operated Motor Vehicle in Inattentive Manner	0	0	0	1	0	0	0	0	0	1	0
Swerved to Avoid Object	0	0	0	0	0	0	1	0	0	0	0
Over-Correcting	1	0	1	0	0	0	0	0	0	0	0
Overtaking Cyclist	0	0	0	0	0	0	0	0	0	0	0
N/A	6	5	2	0	3	0	5	4	4	3	1
**Other	1	1	2	0	1	0	2	0	0	0	0

Table: Severity of Crash on I-84 WB Ramps

	SEVERITY - I-84 WB													
	Exi	t 3	Exit 4		Exit 5		Exit 6 Ex		t 7	Exi	Exit 8			
	Off-ramp	On-ramp	Off-ramp	On-ramp	Off-ramp	On-ramp	Off-ramp	Off-ramp	On-ramp	Off-ramp	On-ramp			
Fatal	0	0	0	0	0	0	0	0	0	0	0			
Injury	3	0	1	2	2	0	7	2	6	1	0			
Property Damage Only (PDO)	34	9	26	2	20	2	13	15	16	8	6			

Table: Lighting on I-84 WB Ramps

LIGHTING - I-84 WB											
	Exi	Exit 3		it 4	Exi	t 5	Exit 6 Exit 7		Exit 8		
	Off-ramp	On-ramp	Off-ramp	On-ramp	Off-ramp	On-ramp	Off-ramp	Off-ramp	On-ramp	Off-ramp	On-ramp
Daylight	27	6	22	2	15	2	15	10	15	7	4
Dawn	0	0	0	0	1	0	0	1	0	0	0
Dusk	1	0	0	0	0	0	0	0	0	1	0
Dark-Lighted	8	3	5	2	6	0	4	5	6	1	2
Dark-Not Lighted	1	0	0	0	0	0	1	1	1	0	0
Dark Unknown Lighting	0	0	0	0	0	0	0	0	0	0	0
*Other	0	0	0	0	0	0	0	0	0	0	0

Table: Pavement Conditions on I-84 WB Ramps

	PAVEMENT - I-84 WB											
	Exi	Exit 3		t 4	Exit 5 Exit 6		Exit 7		Exit 8			
	Off-ramp	On-ramp	Off-ramp	On-ramp	Off-ramp	On-ramp	Off-ramp	Off-ramp	On-ramp	Off-ramp	On-ramp	
Dry	24	7	18	4	14	2	16	14	18	6	4	
Wet	10	2	5	0	8	0	4	1	3	3	1	
Snow	1	0	4	0	0	0	0	1	1	0	1	
Slush	1	0	0	0	0	0	0	0	0	0	0	
Ice/Frost	1	0	0	0	0	0	0	1	0	0	0	
Moving Water	0	0	0	0	0	0	0	0	0	0	0	
Sand	0	0	0	0	0	0	0	0	0	0	0	
Mud, Dirt, Gravel	0	0	0	0	0	0	0	0	0	0	0	
Oil	0	0	0	0	0	0	0	0	0	0	0	
Standing Water	0	0	0	0	0	0	0	0	0	0	0	
*Other	0	0	0	0	0	0	0	0	0	0	0	

Table: Trucks on I-84 WB Ramps

TRUCKS - I-84 WB											
	Exit 3		Exi	it 4	Exi	t 5	Exit 6	Exi	t 7	Exit 8	
	Off-ramp	On-ramp	Off-ramp	On-ramp	Off-ramp	On-ramp	Off-ramp	Off-ramp	On-ramp	Off-ramp	On-ramp
Other Light Trucks	1	0	1	1	0	0	0	1	2	0	0
Medium/Heavy Trucks	4	0	5	0	2	0	0	0	0	0	0

Table: Crash Types at Termini

CRASH TYPE - Termini									
		1	-84 Westbound	d					
	Exit 4 On/Off-ramp at Rte. 6 & Lake Ave	Exit 5 On/Off-ramp at Main St & Golden Hill Rd	Exit 6 Off- ramp at North St. & Padanaram Rd	Exit 8 Off- ramp at Newtown Rd/Rte. 6	Exit 8 On- ramp at Newtown Rd & Mtnview Ter				
Overturn/Rollover	0	0	0	0	0				
Other Non-Collision	0	0	0	0	0				
Jacknife	0	0	0	0	0				
Pedestrian	0	1	1	0	0				
Bicycle	0	0	1	0	0				
Other Non-Fixed Object	0	0	0		1				
Animal	0	0	0	0	0				
Fixed Object	0	2	1	1	0				
Rear-End	3	34	13	8	17				
Head-On	0	1	0	0	1				
Angle	6	15	3	0	2				
Sideswipe, Same Direction	0	4	5	0	7				
Sideswipe, Opposite Direction	0	0	2	0	1				
Backing	0	0	0	0	0				
Not Applicable	0	0	0	0	0				
*Other	2	0	0	0	0				
**#N/A	1	7	1	0	3				

Table: Main Contributing Factor at Termini

	MAIN FACTO	R - Termini			
			I-84 Westbound		
	Exit 4 On/Off- ramp at Rte. 6 & Lake Ave	Exit 5 On/Off- ramp at Main St & Golden Hill Rd	Exit 6 Off-ramp at North St. & Padanaram Rd	Exit 8 Off-ramp at Newtown Rd/Rte. 6	Exit 8 On-ramp at Newtown Rd & Mtnview Ter
*No Contributing Action	9	30	8	5	22
Ran Off Roadway	0	0	6	0	0
Failed to Grant Right-of-Way	0	3	0	0	2
Ran Red Light	0	0	0	0	0
Ran Stop Sign	0	0	0	0	0
Disregarded Other Traffic Sign	0	0	0	0	0
Disregarded Other Road Markings	0	0	0	0	0
Improper Turn	0	1	0	0	1
Improper Backing	0	0	0	0	0
Improper Passing	0	0	0	0	0
Wrong Side or Wrong Way	0	0	0	0	0
Following Too Closely	2	3	1	0	2
Failed to Keep in Proper Lane	0	2	0	1	0
Operated Vehicle in Reckless Aggressive Manner	0	1	0	0	0
Operated Motor Vehicle in Inattentive Manner	0	0	0	0	0
Swerved to Avoid Object	0	0	0	0	0
Over-Correcting	0	0	0	0	0
Overtaking Cyclist	0	0	0	0	0
N/A	1	20	6	3	4
**Other	0	4	6	0	1

Table: Severity of Crash at Termini

SEVERITY - Termini								
		ı	-84 Westbound					
	Exit 4 On/Off- ramp at Rte. 6 & Lake Ave	Exit 5 On/Off-ramp at Main St & Golden Hill Rd	Exit 6 Off-ramp at North St. & Padanaram Rd	Exit 8 Off- ramp at Newtown Rd/Rte. 6	Exit 8 On- ramp at Newtown Rd & Mtnview Ter			
Fatal	0	0	0	0	0			
Injury	1	14	9	1	6			
Property Damage Only (PDO)	11	50	18	8	26			

Table: Lighting Conditions at Termini

LIGHT - Termini									
			I-84 Westbound	d					
	Exit 4 On/Off-ramp at Rte. 6 & Lake Ave	Exit 5 On/Off- ramp at Main St & Golden Hill Rd	Exit 6 Off-ramp at North St. & Padanaram Rd	Exit 8 Off- ramp at Newtown Rd/Rte. 6	Exit 8 On- ramp at Newtown Rd & Mtnview Ter				
Daylight	7	46	17	8	24				
Dawn	0	1	0	0	0				
Dusk	0	3	0	0	0				
Dark-Lighted	3	10	9	1	6				
Dark-Not Lighted	2	3	1	0	2				
Dark Unknown Lighting	0	0	0	0	0				
*Other	0	1	0	0	0				

Table: Pavement Conditions at Termini

PAVEMENT - Termini										
		1	-84 Westbound	d						
	Exit 4 On/Off- ramp at Rte. 6 & Lake Ave	Exit 5 On/Off- ramp at Main St & Golden Hill Rd	Exit 6 Off- ramp at North St. & Padanaram Rd	Exit 8 Off- ramp at Newtown Rd/Rte. 6	Exit 8 On- ramp at Newtown Rd & Mtnview Ter					
Dry	10	53	22	8	24					
Wet	2	9	5	1	5					
Snow	0	1	0	0	1					
Slush	0	0	0	0	0					
Ice/Frost	0	0	0	0	0					
Moving Water	0	0	0	0	0					
Sand	0	0	0	0	2					
Mud, Dirt, Gravel	0	0	0	0	0					
Oil	0	0	0	0	0					
Standing Water	0	0	0	0	0					
*Other	0	1	0	0	0					

Table: Trucks at Termini

TRUCKS - Termini								
		J-	84 Westboun	d				
	Exit 4 On/Off- ramp at Rte. 6 & Lake Ave	Exit 5 On/Off- ramp at Main St & Golden Hill Rd	Exit 6 Off- ramp at North St. & Padanaram Rd	Exit 8 Off- ramp at Newtown Rd/Rte. 6	Exit 8 On- ramp at Newtown Rd & Mtnview Ter			
Other Light Trucks	0	2	2	0	1			
Medium/Heavy Trucks	1	4	1	0	2			

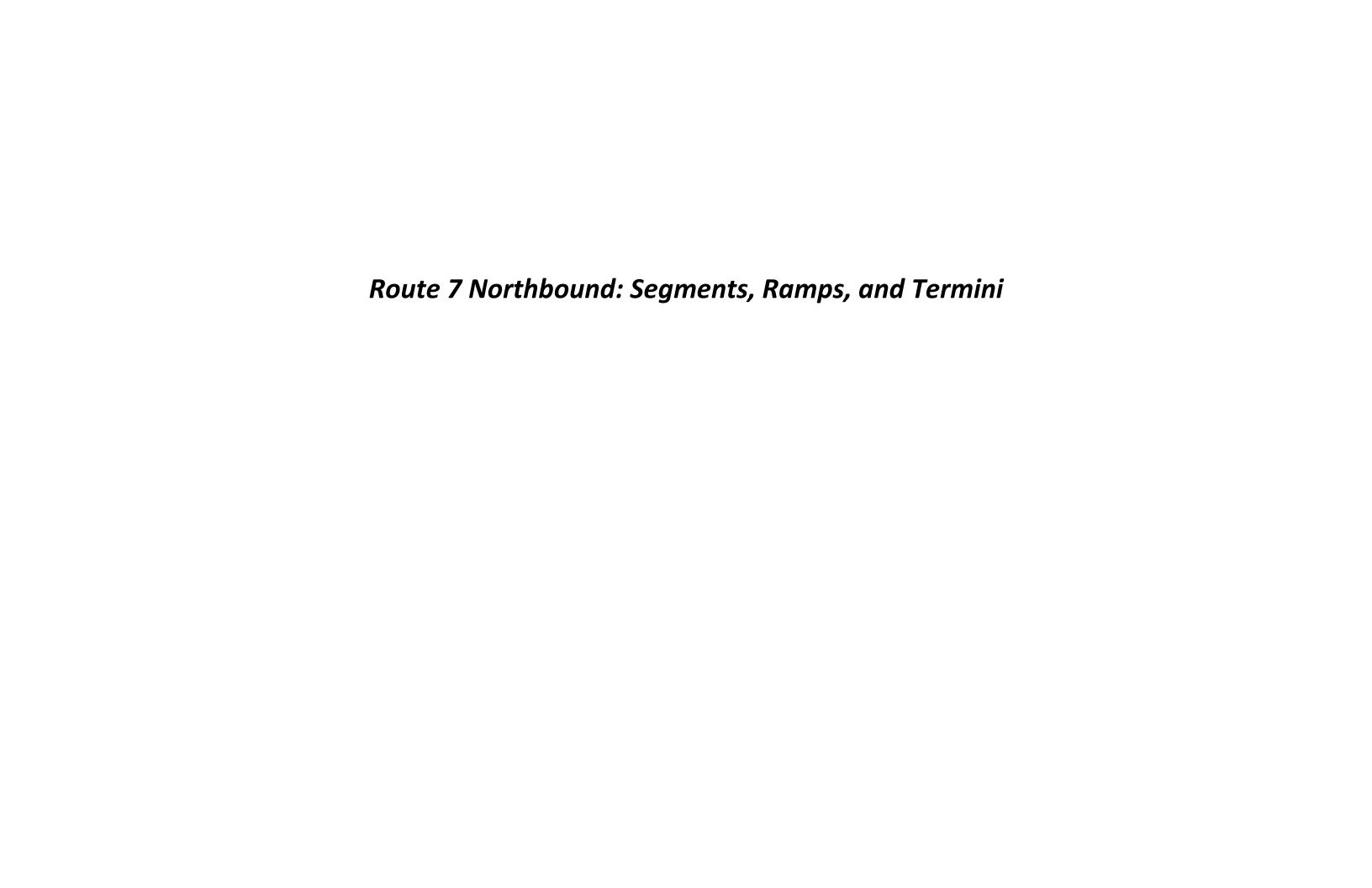


Table: Crash Types on RTE 7 NB Segments

CRASH TYPE - RTE 7 NB					
	7 - 8	Exit 8 Off- ramp to Exit 8 On- ramp	8 - I-84	I-84 - 11	Percent
Overturn/Rollover	0	0	0	0	0.00%
Other Non-Collision	0	0	0	0	0.00%
Jacknife	0	0	0	0	0.00%
Pedestrian	0	0	0	0	0.00%
Bicycle	0	0	0	0	0.00%
Other Non-Fixed Object	0	2	4	0	9.84%
Animal	0	0	0	0	0.00%
Fixed Object	2	0	5	4	14.75%
Rear-End	1	2	7	20	47.54%
Head-On	0	0	0	0	0.00%
Angle	0	0	2	0	3.28%
Sideswipe, Same Direction	0	2	6	6	22.95%
Sideswipe, Opposite Direction	0	0	0	0	0.00%
Backing	0	0	0	0	0.00%
Not Applicable	0	0	0	0	0.00%
Other	1	1	0	0	1.64%
#N/A	0	0	0	0	0.00%

Table: Main Contributing Factor on RTE 7 NB Segments

MAIN CON	NTRIBUTING FACT	FOR - RTE 7 NE	3	
	7 - 8	Exit 8 Off- ramp to Exit 8 On-ramp	8 - I-84	I-84 - 11
No Contributing Action	1	2	11	11
Ran Off Roadway	0	0	1	0
Failed to Grant Right-of-Way	0	0	0	0
Ran Red Light	0	0	0	0
Ran Stop Sign	0	0	0	0
Disregarded Other Traffic Sign	0	0	0	0
Disregarded Other Road Markings	0	0	0	0
Improper Turn	0	0	1	0
Improper Backing	0	0	0	0
Improper Passing	0	0	0	0
Wrong Side or Wrong Way	0	0	0	0
Following Too Closely	1	1	2	11
Failed to Keep in Proper Lane	1	0	2	2
Operated Vehicle in Reckless Aggressive Manner	0	0	0	0
Operated Motor Vehicle in Inattentive Manner	0	0	0	0
Swerved to Avoid Object	0	0	0	0
Over-Correcting	0	0	0	0
Overtaking Cyclist	0	0	0	0
N/A	4	0	7	6
Other	0	1	0	0

Table: Severity of Crash on RTE 7 NB Segments

SEVERITY - RTE 7 NB					
	Exit 8 Off- 7 - 8 ramp to Exit 8 - I-84 I-84 8 On-ramp				
Fatal	0	0	0	0	
Injury	0	1	6	5	
Property Damage Only (PDO)	7	3	18	25	

Table: Lighting on RTE 7 NB Segments

LIGHTING - RTE 7 NB						
	7 - 8	Exit 8 Off- ramp to Exit 8 On-ramp	8 - I-84	I-84 - 11		
Daylight	5	0	8	22		
Dawn	0	0	0	0		
Dusk	0	0	0	0		
Dark-Lighted	2	4	14	6		
Dark-Not Lighted	0	0	2	2		
Dark Unknown Lighting	0	0	0	0		
Other	0	0	0	0		

Table: Pavement Conditions on RTE 7 NB Segments

PAVEMENT - RTE 7 NB						
	7-8	Exit 8 Off-ramp to Exit 8 On- ramp	8 - I-84	I-84 - 11		
Dry	5	1	14	25		
Wet	2	3	6	4		
Snow	0	0	2	1		
Slush	0	0	0	0		
Ice/Frost	0	0	2	0		
Moving Water	0	0	0	0		
Sand	0	0	0	0		
Mud, Dirt, Gravel	0	0	0	0		
Oil	0	0	0	0		
Standing Water	0	0	0	0		
Other	0	0	0	0		

Table: Trucks on RTE 7 NB Segments

Table Hadis of Riz 7 Rb ochinents					
TRUCKS - RTE 7 NB					
	Exit 8 Off-ramp 7 - 8 to Exit 8 On- 8 - I-84 I-8 ramp				
Other Light Trucks	0	0	1	0	
Medium/Heavy Trucks	1	0	2	2	

Table: Crash Types on RTE 7 NB Ramps

CRASH TYPE - RTE 7 NB				
	Exit 8 On-ramp from Backus Ave/mall	Exit 8 Off- ramp to Park Ave		
Overturn/Rollover	0	0		
Other Non-Collision	0	0		
Jackknife	0	0		
Pedestrian	0	0		
Bicycle	0	0		
Other Non-Fixed Object	0	0		
Animal	0	0		
Fixed Object	0	1		
Rear-End	9	4		
Head-On	0	0		
Angle	0	0		
Sideswipe, Same Direction	2	0		
Sideswipe, Opposite Direction	0	0		
Backing	0	0		
Not Applicable	0	0		
Other	0	0		
*#N/A	0	0		

Table: Main Contributing Factor on RTE 7 NB Ramps

MAIN CONTRIBUTING FACTOR - RTE 7 NB			
	Exit 8 On- ramp from Backus Ave/mall	Exit 8 Off- ramp to Park Ave	
No Contributing Action	4	0	
Ran Off Roadway	0	0	
Failed to Grant Right-of-Way	0	0	
Ran Red Light	0	1	
Ran Stop Sign	0	0	
Disregarded Other Traffic Sign	0	0	
Disregarded Other Road Markings	0	0	
Improper Turn	0	0	
Improper Backing	0	1	
Improper Passing	0	0	
Wrong Side or Wrong Way	0	0	
Following Too Closely	3	1	
Failed to Keep in Proper Lane	1	0	
Operated Vehicle in Reckless Aggressive Manner	0	0	
Operated Motor Vehicle in Inattentive Manner	0	0	
Swerved to Avoid Object	0	0	
Over-Correcting	0	0	
Overtaking Cyclist	0	0	
N/A	3	2	
Other	0	0	

Table: Severity of Crash on RTE 7 NB Ramps

SEVERITY - RTE 7 NB			
	Exit 8 On- ramp from Backus Ave/mall	Exit 8 Off-ramp to Park Ave	
Fatal	0	0	
Injury	0	2	
Property Damage Only (PDO)	11	3	



Table: Lighting on RTE 7 NB Ramps

LIGHTING - RTE 7 NB			
	Exit 8 On- ramp from Backus Ave/mall	Exit 8 Off-ramp to Park Ave	
Daylight	7	3	
Dawn	0	0	
Dusk	0	0	
Dark-Lighted	4	2	
Dark-Not Lighted	0	0	
Dark Unknown Lighting	0	0	
Other	0	0	

Table: Pavement Conditions on RTE 7 NB Ramps

PAVEMENT - RTE 7 NB			
	Exit 8 On-ramp from Backus Ave/mall	Exit 8 Off- ramp to Park Ave	
Dry	9	4	
Wet	2	1	
Snow	0	0	
Slush	0	0	
Ice/Frost	0	0	
Moving Water	0	0	
Sand	0	0	
Mud, Dirt, Gravel	0	0	
Oil	0	0	
Standing Water	0	0	
Other	0	0	

Table: Trucks on RTE 7 NB Ramps

TRUCKS - RTE 7 NB			
	Exit 8 On- ramp from Backus Ave/mall	Exit 8 Off- ramp to Park Ave	
Other Light Trucks	1	0	
Medium/Heavy Trucks	0	0	

Table: Crash Types at Termini

CRASH TYPE - Termini			
	Route	7 NB	
	NB Exit 8 On- ramp/SB Exit 8 Off-ramp at Backus Ave	NB Exit 8 Off-ramp at Backus & Park Ave	
Overturn/Rollover	0	0	
Other Non-Collision	0	0	
Jackknife	0	0	
Pedestrian	0	0	
Bicycle	0	0	
Other Non-Fixed Object	0	0	
Animal	0	0	
Fixed Object	0	1	
Rear-End	13	3	
Head-On	0	0	
Angle	4	7	
Sideswipe, Same Direction	3	1	
Sideswipe, Opposite Direction	0	0	
Backing	0	0	
Not Applicable	0	0	
*Other	0	0	
**#N/A	2	0	

Table: Main Contributing Factor at Termini

MAIN FACTOR - Terr	mini		
	Route 7 NB		
	NB Exit 8 On- ramp/SB Exit 8 Off-ramp at Backus Ave	NB Exit 8 Off- ramp at Backus & Park Ave	
*No Contributing Action	7	7	
Ran Off Roadway	0	0	
Failed to Grant Right-of-Way	0	0	
Ran Red Light	0	1	
Ran Stop Sign	0	0	
Disregarded Other Traffic Sign	0	0	
Disregarded Other Road Markings	0	0	
Improper Turn	2	0	
Improper Backing	0	0	
Improper Passing	0	1	
Wrong Side or Wrong Way	0	0	
Following Too Closely	2	2	
Failed to Keep in Proper Lane	0	0	
Operated Vehicle in Reckless Aggressive Manner	0	0	
Operated Motor Vehicle in Inattentive Manner	0	0	
Swerved to Avoid Object	0	0	
Over-Correcting	0	0	
Overtaking Cyclist	0	0	
N/A	11	1	
**Other	0	0	

Table: Severity of Crash at Termini

SEVERITY - Termini			
	Route 7 NB		
	NB Exit 8 On- ramp/SB Exit 8 Off- ramp at Backus Ave	NB Exit 8 Off-ramp at Backus & Park Ave	
Fatal	0	0	
Injury	6	4	
Property Damage Only (PDO)	16	8	

Table: Lighting Conditions at Termini

LIGHT - Termini			
	Route 7 NB		
	NB Exit 8 On- ramp/SB Exit Off-ramp a 8 Off-ramp at Backus & Backus Ave Park Ave		
Daylight	16	7	
Dawn	0	0	
Dusk	1	0	
Dark-Lighted	5	4	
Dark-Not Lighted	0	1	
Dark Unknown Lighting	0	0	
*Other	0	0	

Table: Pavement Conditions at Termini

PAVEMENT - Termini				
	Route 7 NB			
	NB Exit 8 On- ramp/SB Exit 8 Off-ramp at Backus Ave	NB Exit 8 Off- ramp at Backus & Park Ave		
Dry	19	10		
Wet	3	2		
Snow	0	0		
Slush	0	0		
Ice/Frost	0	0		
Moving Water	0	0		
Sand	0	0		
Mud, Dirt, Gravel	0	0		
Oil	0	0		
Standing Water	0	0		
*Other	0	0		

Table: Trucks at Termini

TRUCKS - Termini			
	Route 7 NB		
	NB Exit 8 On-ramp/SB Exit 8 Off- ramp at Backus Ave	NB Exit 8 Off-ramp at Backus & Park Ave	
Other Light Trucks	0	0	
Medium/Heavy Trucks	0	1	

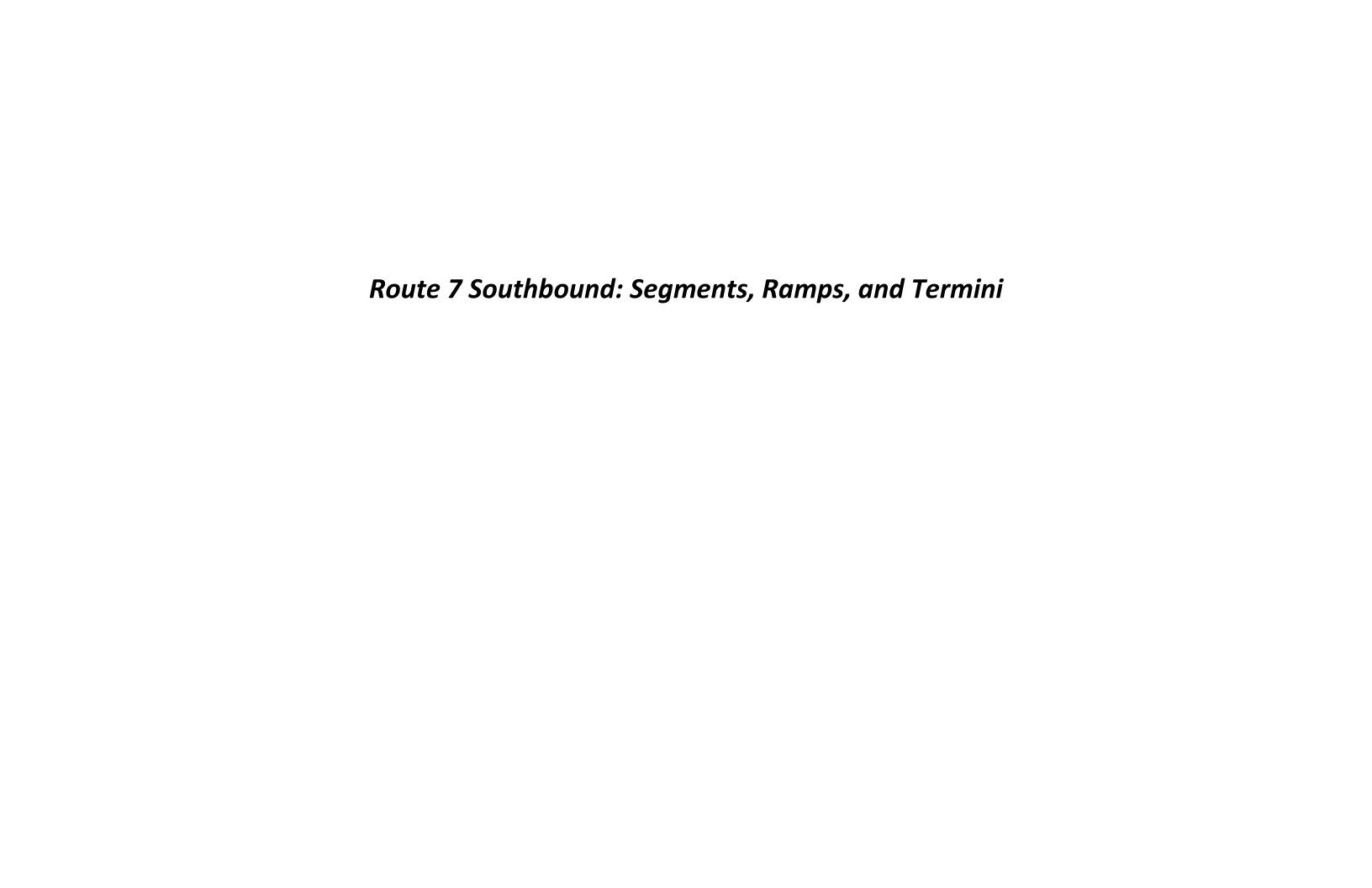


Table: Crash Types on RTE 7 SB Segments

CRASH TYPE - RTE 7 SB						
	Segment 7 - 8	Segment 8 - I-84	Segment I-84 - 10	Segment I-84 - 11	Percent	
Overturn/Rollover	1	0	0	0	0.79%	
Other Non-Collision	0	0	0	2	1.57%	
Jackknife	0	0	0	0	0.00%	
Pedestrian	0	0	0	0	0.00%	
Bicycle	0	0	0	0	0.00%	
Other Non-Fixed Object	1	1	0	0	1.57%	
Animal	0	0	0	0	0.00%	
Fixed Object	1	1	1	2	3.94%	
Rear-End	11	11	7	73	80.31%	
Head-On	0	0	0	0	0.00%	
Angle	0	0	0	2	1.57%	
Sideswipe, Same Direction	1	4	2	5	9.45%	
Sideswipe, Opposite Direction	1	0	0	0	0.79%	
Backing	0	0	0	0	0.00%	
Not Applicable	0	0	0	0	0.00%	
Other	0	0	0	0	0.00%	
#N/A	0	0	0	0	0.00%	

Table: Main Contributing Factor on RTE 7 SB Segments

MAIN	CONTRIBUTION	NG FACTOR - RTE	7 SB	
	Segment 7 - 8	Segment 8 - I-84	Segment I-84 - 10	Segment I-84 - 11
No Contributing Action	7	4	4	36
Ran Off Roadway	0	0	0	0
Failed to Grant Right-of-Way	0	2	0	0
Ran Red Light	0	0	0	0
Ran Stop Sign	0	0	0	0
Disregarded Other Traffic Sign	0	0	0	0
Disregarded Other Road Markings	0	0	0	0
Improper Turn	0	0	0	1
Improper Backing	0	0	0	0
Improper Passing	0	0	0	1
Wrong Side or Wrong Way	0	0	0	0
Following Too Closely	1	2	3	22
Failed to Keep in Proper Lane	1	1	0	2
Operated Vehicle in Reckless Aggressive Manner	0	0	0	0
Operated Motor Vehicle in Inattentive Manner	0	0	0	0
Swerved to Avoid Object	0	0	0	0
Over-Correcting	1	0	0	0
Overtaking Cyclist	0	0	0	0
N/A	6	8	3	19
Other	0	0	0	3

Table: Severity of Crash on RTE 7 SB Segments

SEVERITY - RTE 7 SB						
	Segment 7 - 8 Segment 8 - I-84 Segment I-84 - 10 Segment I-84 - 11					
Fatal	0	0	0	0		
Injury	2	6	2	25		
Property Damage Only (PDO)	14	11	8	59		

Table: Lighting on RTE 7 SB Segments

LIGHTING - RTE 7 SB						
Segment 7 - Segment 8 - I-84 Segment I-84 - 10 Segment 11						
Daylight	11	12	8	70		
Dawn	0	0	0	0		
Dusk	0	0	0	1		
Dark-Lighted	3	5	2	11		
Dark-Not Lighted	1	0	0	1		
Dark Unknown Lighting	0	0	0	1		
Other	1	0	0	0		

Table: Pavement Conditions on RTE 7 SB Segments

PAVEMENT - RTE 7 SB							
Segment 7 - 8 Segment 8 - I-84 Segment I-84 - 10 Segment I-84							
Dry	14	12	7	69			
Wet	1	3	2	15			
Snow	1	0	1	0			
Slush	0	1	0	0			
Ice/Frost	0	1	0	0			
Moving Water	0	0	0	0			
Sand	0	0	0	0			
Mud, Dirt, Gravel	0	0	0	0			
Oil	0	0	0	0			
Standing Water	0	0	0	0			
Other	0	0	0	0			

Table: Trucks on RTE 7 SB Segments

TRUCKS - RTE 7 SB					
	Segment 7 - 8 Segment 8 - I-84 Segment I-84 - 10 Segment I-84 - 1				
Other Light Trucks	0	1	0	5	
Medium/Heavy Trucks	0	1	0	9	

Table: Crash Types on RTE 7 SB Ramps

CRASH TYPE - RTE 7 SB			
	Exit 8 Off-ramp to Backus Ave/Park Ave	Exit 10 On-ramp at Federal Rd	Percent
Overturn/Rollover	0	1	2.94%
Other Non-Collision	0	0	0.00%
Jackknife	0	0	0.00%
Pedestrian	0	0	0.00%
Bicycle	0	0	0.00%
Other Non-Fixed Object	0	1	2.94%
Animal	0	0	0.00%
Fixed Object	3	2	14.71%
Rear-End	13	5	52.94%
Head-On	0	0	0.00%
Angle	3	1	11.76%
Sideswipe, Same Direction	2	2	11.76%
Sideswipe, Opposite Direction	0	0	0.00%
Backing	0	0	0.00%
Not Applicable	0	0	0.00%
Other	1	0	2.94%
#N/A	0	0	0.00%

Table: Main Contributing Factor on RTE 7 SB Ramps

MAIN CONTRIBUTING FACTOR - RTE 7 SB			
	Exit 8 Off-ramp to Backus Ave/Park Ave	Exit 10 On-ramp at Federal Rd	
No Contributing Action	7	4	
Ran Off Roadway	0	1	
Failed to Grant Right-of-Way	0	0	
Ran Red Light	0	0	
Ran Stop Sign	0	0	
Disregarded Other Traffic Sign	0	0	
Disregarded Other Road Markings	0	0	
Improper Turn	0	0	
Improper Backing	0	0	
Improper Passing	0	0	
Wrong Side or Wrong Way	0	0	
Following Too Closely	4	2	
Failed to Keep in Proper Lane	2	1	
Operated Vehicle in Reckless Aggressive Manner	0	0	
Operated Motor Vehicle in Inattentive Manner	0	0	
Swerved to Avoid Object	0	0	
Over-Correcting	2	0	
Overtaking Cyclist	0	0	
N/A	7	1	
Other	0	3	

Table: Severity of Crash on RTE 7 SB Ramps

SEVERITY - RTE 7 SB			
	Exit 8 Off-ramp to Backus Ave/Park Ave	Exit 10 On- ramp at Federal Rd	
Fatal	0	0	
Injury	3	2	
Property Damage Only (PDO)	19	10	

Table: Lighting on RTE 7 SB Ramps

LIGHTING - RTE 7 SB			
	Exit 8 Off-ramp to Backus Ave/Park Ave	Exit 10 On-ramp at Federal Rd	
Daylight	19	6	
Dawn	0	0	
Dusk	1	0	
Dark-Lighted	2	4	
Dark-Not Lighted	0	2	
Dark Unknown Lighting	0	0	
Other	0	0	

Table: Pavement Conditions on RTE 7 SB Ramps

PAVEMENT - RTE 7 SB			
	Exit 8 Off-ramp to Backus Ave/Park Ave	Exit 10 On-ramp at Federal Rd	
Dry	17	9	
Wet	4	3	
Snow	1	0	
Slush	0	0	
Ice/Frost	0	0	
Moving Water	0	0	
Sand	0	0	
Mud, Dirt, Gravel	0	0	
Oil	0	0	
Standing Water	0	0	
Other	0	0	

Table: Trucks on RTE 7 SB Ramps

TRUCKS - RTE 7 SB			
	Exit 8 Off-ramp to Backus Ave/Park Ave	Exit 10 On-ramp at Federal Rd	
Other Light Trucks	1	0	
Medium/Heavy Trucks	1	1	

Table: Crash Types at Termini

CRASH TYPE - Termini	
	Route 7 SB
	SB Exit 10 On-ramp at Federal Rd
Overturn/Rollover	0
Other Non-Collision	0
Jackknife	0
Pedestrian	0
Bicycle	0
Other Non-Fixed Object	0
Animal	0
Fixed Object	1
Rear-End	5
Head-On	0
Angle	1
Sideswipe, Same Direction	1
Sideswipe, Opposite Direction	0
Backing	0
Not Applicable	0
*Other	0
**#N/A	0

Table: Main Contributing Factor at Termini

MAIN FACTOR - Termini	
	Route 7 SB
	SB Exit 10 On- ramp at Federal Rd
*No Contributing Action	5
Ran Off Roadway	0
Failed to Grant Right-of-Way	0
Ran Red Light	0
Ran Stop Sign	0
Disregarded Other Traffic Sign	0
Disregarded Other Road Markings	0
Improper Turn	0
Improper Backing	0
Improper Passing	0
Wrong Side or Wrong Way	0
Following Too Closely	1
Failed to Keep in Proper Lane	0
Operated Vehicle in Reckless Aggressive Manner	0
Operated Motor Vehicle in Inattentive Manner	0
Swerved to Avoid Object	0
Over-Correcting	0
Overtaking Cyclist	0
N/A	1
**Other	1

Table: Severity of Crash at Termini

SEVERITY - Termini		
	Route 7 SB	
	SB Exit 10 On-ramp at Federal Rd	
Fatal	0	
Injury	1	
Property Damage Only (PDO)	7	

Table: Lighting Conditions at Termini

LIGHT - Termini		
	Route 7 SB	
	SB Exit 10 On-ramp at Federal Rd	
Daylight	6	
Dawn	0	
Dusk	0	
Dark-Lighted	2	
Dark-Not Lighted	0	
Dark Unknown Lighting	0	
*Other	0	

Table: Pavement Conditions at Termini

PAVEMENT - Termini		
	Route 7 SB	
	SB Exit 10 On- ramp at Federal Rd	
Dry	7	
Wet	1	
Snow	0	
Slush	0	
Ice/Frost	0	
Moving Water	0	
Sand	0	
Mud, Dirt, Gravel	0	
Oil	0	
Standing Water	0	
*Other	0	

Table: Trucks at Termini

TRUCKS - Termini		
	Route 7 SB	
	SB Exit 10 On-ramp at Federal Rd	
Other Light Trucks	0	
Medium/Heavy Trucks	2	